

2020 Replacement Market
Bicycle Tire Range







EAGLE ALL-SEASON

Year-Round Performance

Formulated to be the ultimate year-round road tire, the Eagle All-Season utilizes our Dynamic:Silica4 compound; minimizing rolling resistance while at the same time ensuring unrivaled traction in the wet. The Tubeless Complete™ system yields a supple, consistent feel and superior rolling efficiency at more comfortable pressures, with no worries of pinch flats.

Fitments // 700x25, 700x28, 700x30, 700x32mm













GOOD YEAR.
BICYCLE TIRES

TRANSIT SPEED

Durability & Speed

At home flowing through urban centers and along bike paths, the Transit Speed is a fast-rolling urban tire combining confidence-inspiring handling with great durability. The Transit Speed range comes equipped with 5mm reflective sidewall stripes to enhance visibility. Meeting the ECE-R75 requirements for use with modern eBikes, the Transit Speed delivers both performance and durability.

Fitments // 700x35, 700x40, 700x50mm

Available Technologies























TRANSIT



TRANSIT TOUR

Touring Efficiency & Grip

Modeled after our Assurance All-Season automobile tire, the Transit Tour combines a durable, utilitarian construction with directional siping tread that offers unsurpassed all-weather traction. Constructed to eBike approved standards and with reflective side strips enhancing twilight and night visibility, the Transit Tour provides robust flat protection along with a comfortable ride for your next journey.

Fitments // 700x35, 700x40, 700x50mm, 27.5x2.0"

Available Technologies







450








SECURE





TRANSIT





COUNTY

Robust Efficiency & Grip

Mating an efficient tread pattern with a high-volume and robust construction, the County is a versatile companion at home on any surface. Widely-spaced side knobs offer confidence on loose terrain while a smooth center tread minimizes rolling resistance. Fully protected casing and Tubeless Complete™ construction ensure enhanced durability and fewer flats when the going gets rough.

Fitment // 700x35mm

Available Technologies







ULTIMATE





CONNECTORGravel to Single-track Dirt

From gravel adventuring to drop-bar dirt mashing, the Connector is capable of tackling any terrain. A versatile tread pattern featuring tightly-spaced center knobs combined with aggressive side knobs is mated to our Tubeless Complete™ construction. The result is a fast rolling, highly tractable, all-terrain tire ready for everything from backroads to single-track.

Fitment // 700x40mm

Available Technologies









ULTIMATE










INTENDED USAGE

TREAD








INTENDED USAGE

Casing





PEAKSpeed Demon

When it's time to drop the hammer and crush some climbs, Peak is mountain biking's speed demon. A round profile, closely-spaced tread, and supple casing contribute to Peak's low rolling resistance, while ample traction and braking performance are delivered thanks to siping on every knob and its multi-density Dynamic: All-Terrain compound.

Fitments // 27.5x2.25", 29x2.25"

Available Technologies





ULTIMATE



PREMIUM







ESCAPE

Versatile in All Conditions

A capable trail tire available in a wide range of sizes for any region, the Escape offers versatile off-road performance in all conditions. Widely-spaced, ramped and carefully siped square knobs generate edge-to-edge grip while sophisticated Dynamic: Rugged-Terrain compounding ensure traction across a broad range of terrain. M:Wall sidewall protected casings offer security wherever the trail may lead.

Fitments // 27.5x2.35", 27.5x2.6", 29x2.35", 29x2.6"

Available Technologies









EN ULTIMATE

GOOD YEAR





NEWTON

Traction Meets Efficiency

Featuring a fast-rolling center tread, firmly supported side knobs, and advanced compounds, the Newton provides surefooted traction in a wide range of conditions. As befitting a tire named after the man who defined the laws of gravity and motion, the Newton is the enduro and downhill rider's choice; it's the tire to reach for when the terrain gets steep.

Fitments // 27.5x2.4", 27.5x2.6", 29x2.4", 29x2.6"












EN ULTIMATE

DH ULTIMATE







NEWTON ST

Cornering Bite

From aggressive trail riding to the demands of downhill racing, the Newton ST delivers consistent cornering bite, predictable braking control and premium performance in ever-changing conditions. The tread design features low-profile ramped center knobs to reduce rolling resistance, while tall, arch-supported side knobs provide ample cornering grip. The Newton ST ups the ante when front grip and loose terrain traction is a priority.

Fitments // 27.5x2.4", 27.5x2.6", 29x2.4", 29x2.6"











EN ULTIMATE

DH ULTIMATE







